

MERIT SERIES ULTRASONIC FLOW METER

High Performance Signal Processing Solution







www.snc21.co.kr

Model _ MERIT 100

Model _ MERIT 200


Model _ MERIT 300

Model _ MERIT 400





SNC Co.,Ltd 20, Smart sandan 1-ro, Eumbong-myeon, Asan-si, Chungcheongnam-do, 31418 Korea **Tel.** 041. 529. 3800 **Fax.** 041. 568. 5880



WITH TRUST AND PASSION

WE PROVIDE ADVANCED TECHNOLOGY TO CLIENTS HIGH PERFORMANCE SIGNAL PROCESSING SOLUTION

SNC INTRODUCE

MERIT SERIES

COMPANY HISTORY
TECHNOLOGY

04 MERIT 100 | ULTRASONIC FLOW METER 08

SNC PRODUCT

MERIT 200 | PNEUMATIC CONTROL LFC (AIR) 12

MERIT 300 | ELECTRONIC CONTROL LFC 16

MERIT 400 | PINCH VALVE TYPE LFC 20

MERIT 010 | SEMICONDUCTOR

EQUIPMENT CHEMICAL

LIQUID MEASURING JIG

SPINNER MOTOR | LS MECAPION SIGNATURE 27

COMPANY HISTORY

The history of SNC, which has continued to take on new challenges by turning crisis into a stepping stone,

is a record of constant change and innovation.

2001 ~ 2006

2001.07	Business Start (Soft Precision System)
2002.02	Development of spinner servo motor for semiconductor equipment
2002.11	Domestic No. 1 spinner motor developmer completed and starting sales

2005.08 SNC Corporation was established in Co., Ltd

2006.10 IS09001 Certified

2007 ~ 2009

2007.10	Establishment of Control Instrumentation Laboratory
2007.12	Starting of ultrasonic precision flowmeter project
2008.04	Control and measurement technology agreement with Hyundai Heavy Industries
2008.11	The first Localization of Ultrasonic Flow Meter
2009.05	Acquired CE certification for ultrasonic flow meter
2009.08	Acquired INNO BIZ certification
2009.12	Patent applications for ultrasonic flow meters (2 cases)

2011 ~ 2016


PRODUCT CATALOG


2011.12	Development of Wafer Alignment Controller
2012.05	Localization of UPAC (for electricity) LFC (Liquid Flow Control)
2014.10	Patent applications related to LFC (3 cases)
2015.02	Successful commercialization of localized LFC (over 3,000 units)
2015.10	IS014001 Certified
2015.12	APAC (Pneumatic) LFC Localization
2016.10	Development of TDC (FPGA) Flowmeter Measurement Chip

2011.01 Factory Registration (Cheonan 3rd Industrial Complex)

2017 ~ Present

2017.06	FPGA APAC Upgrade
2017.09	FPGA UPAC Upgrade
2017.12	18 billion won in sales
2018.10	Smart type 6 Channel Pneumatic LFC Development
2018.12	Flow control for semiconductor process (performance of government tasks)
2019.02	Process Laboratory Setup
2019.11	Flow rate device for chemical solution supply (performance of government task)
2020.06	New APAC (6 channels of smart type) LFC development
2021.12	21 Achieving more than 21 billion won in annual sales
2022.03	Application and registration of flow meter piping structure paten
2022.03	New building relocation









TECHNOLOGY & MERIT SERIES

TECHNOLOGY

For precise production, we have the largest production line in Korea at the headquarters of Asan City, and we are making high quality products that no one can match with the thorough inspection and efforts of skilled production line employees.

Technical Quality Management



Certification and Patent



Quality Certification (ISO14001)



European Standards (CE Mark)



Corporate research institute



Innovative Small and Medium Enterprises



Flowmeter Pipina Structure Patent

SNC PRODUCT

PRODUCT CATALOG

MERIT SERIES

MERIT SERIES is a flow measurement/control device for semiconductor manufacturing processes.

Feature

- LFC(Liquid Flow Control) of pneumatic and electric valve type
- High-quality, high-precision semiconductor and industrial non-contact flow meter
- Measuring and controlling various chemical solutions
- Enables monitoring of high flow rates according to communication RS-485
- RFI/EMO shielding of external power supply noise and input/output due to power
- · Acquiring CE certification
- 7' Segment 4Digit Display
- Minimize footprint with 6-channel AMP integrated configuration



Configuring the Name

O Name of AMP Type


C-SERISE	Number of channels	Option	Description
100C	02 (2CH) 06 (6CH)	P (Output) A (Analog Output)	Ultrasonic flowmeter
200C	06 (6CH)	-	Pneumatic LFC
300C	02 (2CH)	-	Electric LFC

O Name of Detector Type

F-SERISE	LFC(Liquid Flow Control)	Flow range(mL)	Description
100F	FU	A20 (20~2000) A50 (100~5000) A200 (500~20000) A500 (1000~50000)	Ultrasonic flowmeter
200F	LO (L-shaped normal type) LR (L-shaped circulation type)	A02 (20~200) A06 (200~600) A10 (600~1000) A20 (600~2000)	Pneumatic LFC
300F	LO (L-shaped normal type) LR (L-shaped circulation type)	F05 (100~500)	Electric LFC

MERIT 100 **SNC PRODUCTS**

ULTRASONIC FLOW METER



Feature


- High-quality and high-precision semiconductor and industrial non-contact
- Enables monitoring of high flow rates according to communication RS-485 (Modbus)
- Protected from the external power noise by the power disconnection and RFI/EMC shielding of input/output (CE certification)
- 7' Segment 4Digit Display
- External Output Built-In Analog Out : 4-20 mA (16 bits) -Output for Sol Valve control
- Various chemical solutions such as DI, nitric acid, sulfuric acid, hydrogen peroxide, hydrofluoric acid, ammonia water, and SC-1 can be measured
- Minimized footprint with 6-channel AMP integrated configuration (1/4 inch)

Function

- Monitoring and Integration Flow Meter [ml/min]
- Precision flow measurement with ultrasonic wave analysis scope function
- Provides a variety of application technologies and Maintenance tools through serial communication



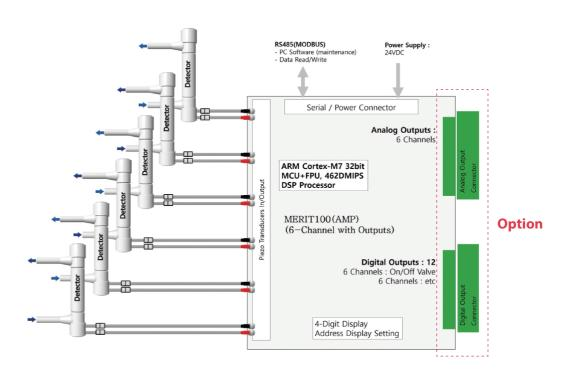






LED screen part Side Aspect Upper terminal

System Configuration Diagram



Product Specifications

O AMP specification

Contents	Specification
Power	DC+24V(± 10%)
Temperature	0 ~ 50°C
Consumption current	Approx. 25.2W(6 Channel)
Waterproof design	IP20
Communication standard	RS-485(MODBUS)
Product size(mm)	50(W) X 126(L) X 79.5(H)
Weight	293g (6 Channel)
Certified	EN 61326, 55011

Detector specification

Contents	Specification
Measurement target	The whole liquid
Fluid temperature (°C)	10 ~ 90°C
Fluid pressure (Mpa)	$0 \sim 0.35$ Mpa(Internal pressure 0.5Mpa)
Range of sound waves	1000 ~ 2200m/Sec
Waterproof design	IP 65
Body & Tube Material	PFA
Standard tube area	1/4 inch, 3/8 inch, 1/2 inch, 3/4 inch
Standard Cable Length	(Relay cable) : 2M, 3M, 5M

O Flow Range and Accuracy

Contents	A20(1/4")	A50(3/8")	A200(1/2")	A500(3/4")	Note
Fluid	Chemical, Slurry, DIW				
Flow range	0.02 ~ 2.5	0.1 ~ 5.0	0.5 ~ 20	1 ~ 50	L/min
Minimum Unit	1 mL/min		10 mL/min		
Tube	6.35(3.96)	9.52(6.35)	12.7(9.53)	19(15.87)	Outer diameter (inner diameter) mm
Accuracy	0.05 ~ 0.3(±3)	0.1 ~ 0.6(±6)	0.5 ~ 2.0(±20)	1.0 ~ 5.0(±50)	L/min(mL/min)
	0.3 ~ 2.5(±1%)	0.6 ~ 5.0(±1%)	2.0 ~ 20(±1%)	5.0 ~ 50(±1%)	of RD

PRODUCT CATALOG

MERIT 100

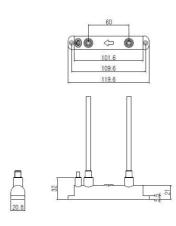
Flow part specification

O 1/4 Inch Liquid Flow Meter (MERIT100 Series)



- Input/output piping 1/4 inch PFA piping
- The distance between the tubes and the distance between the holes may vary by +/- 1 mm depending on the dimensional deviation of the injection and the depth of fusion.
- Screw bolts: M3 wrench bolts

1/4 Inch dimension

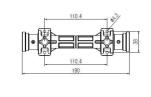


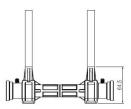
1/2 Inch Liquid Flow Meter (MERIT100 Series)



- Input/output piping 1/2 inch PFA piping
- The distance between the tubes and the distance between the holes may vary by +/- 1 mm depending on the dimensional deviation of the injection and the depth of fusion.
- Screw bolts: M4 wrench bolts

1/2 Inch dimension





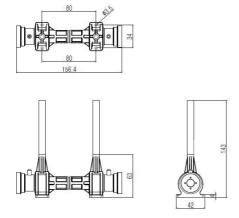


○ 3/8 Inch Liquid Flow Meter (MERIT100 Series)



- Input/output piping 3/8 inch PFA piping
- The distance between the tubes and the distance between the holes may vary by +/- 1 mm depending on the dimensional deviation of the injection and the depth of fusion.
- Screw bolts: M3 wrench bolts

3/8 Inch dimension

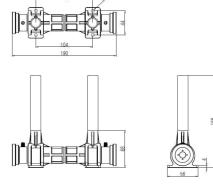


3/4 Inch Liquid Flow Meter (MERIT100 Series)



- Input/output piping 3/4 inch PFA piping
- The distance between the tubes and the distance between the holes may vary by +/- 1 mm depending on the dimensional deviation of the injection and the depth of fusion.
- Screw bolts: M5 wrench bolts

3/4 Inch dimension



MERIT 200 PRODUCT CATALOG ULTRASONIC FLOW METER SNC PRODUCTS

MERIT 200

PNEUMATIC CONTROL LFC(AIR)

Comprehensive Solutions Liquid Flow Controller The comprehensive solution AIR TYPE LFC is a high-quality, high-precision semiconductor and industrial contactless LFC with built-in control valves.

Feature

- High quality with built-in pneumatic control valves. High-precision semiconductor and industrial contactless LFC
- Various chemical solutions can be controlled (DI, nitric acid, sulfuric acid, hydrogen peroxide, hydrofluoric acid, ammonia water, SC-1, IPA)
- Protected from the external power noise and input/output RFI/EMO shielding due to power separation (CE certification)
- Easy maintenance with control power and detector integrated contact
- Built-in external output (Sol Valve On/Off and Circular Valve)
- Minimize footprint with 6-channel AMP integrated configuration

Function

- Instantaneous control for the target flow rate
- Filtering Flow rate pulsation
- Precision flow measurement with ultrasonic wave scope function
- Providing a variety of application technologies and Maintenance tools through serial communication
- Multiple flow monitoring and control functions according to communication RS-485 (Modbus)
- High speed control response (Target Flow Rate ±2% within 2 seconds)





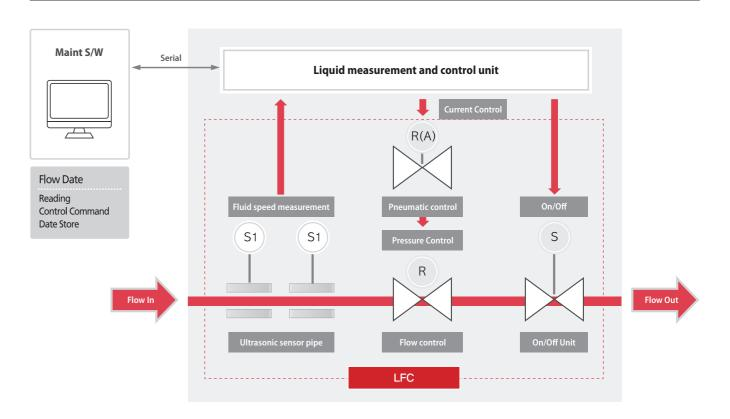




Upper terminal

LED screen part Aspect

System Configuration Diagram



Product Specifications

O AMP Specification

Contents	Specification
Power	DC+24V(±10%)
Temperature	0 ~ 50°C
Consumption current	Approx. 25.2W(6 Channel)
Waterproof design	IP20
Communication standard	RS-485(MODBUS)
Product size(mm)	50(W) X 126(L) X 79.5(H)
Weight	293g(6 Channel)
Certified	EN 61326, 55011

O Detector Specification

Contents	Specification
Measurement target	The whole liquid
Fluid temperature (°C)	10∼90°C
Fluid pressure (Mpa)	$0 \sim 0.35 \text{Mpa} (Internal pressure 0.5 \text{Mpa})$
Range of sound waves	1000 ~ 2200m/Sec
Waterproof design	IP 65
Body & Tube Material	PFA
Standard tube area	1/4 inch, 3/8 inch, 1/2 inch, 3/4 inch
Standard Cable Length	(Relay cable) : 2M, 3M, 5M

O Flow Range and Accuracy

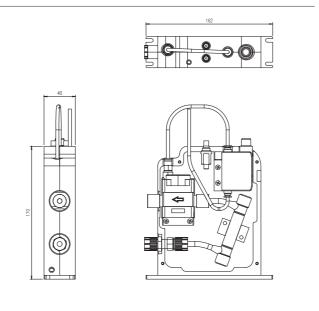
Cambanda	MERIT-200F			
Contents	A02(200ml/min)	A06(600ml/min)	A20(2500ml/min)	
Flow control accuracy (flow stability)	- 20 ~ 300ml/min : ±3ml/min - 300 ~ 2500ml/min : Read Scale ±1%			
Response Speed	- Target Flow Rate ±2%, Within 2 seconds			

Flow part specification

○ LR Series Circular type Liquid Flow Controller (MERIT200 Series)

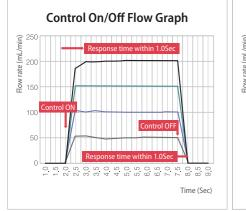


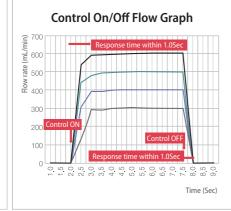
LR Series Dimension drawing

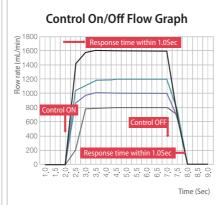


• Suitable for systems that require re-storage in the mixing tank by flowing through the bypass line to prevent high temperature, IPA, O-strips, etc., which change components when stagnant.

• Flow Control Response Liquid Flow Controller (MERIT200 Series)







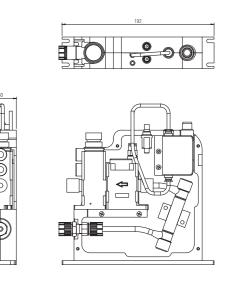
- A graph showing the flow control response characteristics at discharge on/off.
- The sampling time is 0.25 sec

OLO Serise General type Liquid Flow Controller (MERIT200 Series)

PRODUCT CATALOG

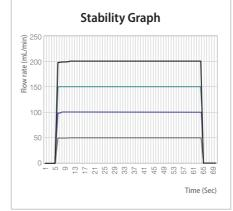


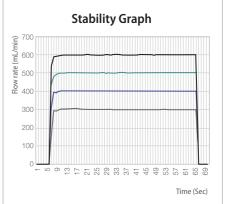
LO Serise Dimension drawing

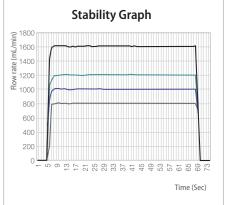


- The Suck Back Valve ensures that residual liquid is sucked back at the end of the nozzle when the discharge is off.
- · Suitable for use when the residual liquid should not drip into the material surface when the swing nozzle discharge is off.

O Flow Control Response Liquid Flow Controller (MERIT200 Series)







- A graph showing the flow control response characteristics at discharge on/off.
- Data discharged for 1 minute, and the sampling time is 1 sec.

ULTRASONIC FLOW METER

MERIT 300

ELECTRONIC CONTROL LFC

Comprehensive Solutions Liquid Flow Controller

The comprehensive solution MOTOR TYPE LFC is a high-quality, high-precision semiconductor and industrial non-contact LFC with built-in control valves.



Feature

- High-quality, high-precision semiconductors with built-in control valves as the industrial contactless LFCs
- Various chemical solutions can be controlled (DI, nitric acid, sulfuric acid, hydrogen peroxide, hydrofluoric acid, ammonia water, SC-1, IPA)
- Protected from the external power noise and input/output RFI/EMO shielding due to power separation (CE certification)
- Easy maintenance with control power and detector integrated contact
- Built-in external output (Sol Valve On/Off and Circular Valve)
- Stable ultra-precision flow control by using an encoder of an electric needle valve
- Mechanical Damper and Sensor (High limit, Low limit, ORG) built-in for stability and precision


Function

- Instantaneous control for the target flow rate
- Filtering Flow pulsation
- Precision flow measurement with ultrasonic wave scope function
- Providing a variety of application technologies and Maintenance tools through serial communication
- Monitoring Valve opening rate and ultra-precision flow control through encoder.
- + High speed control response (Target Flow Rate $\pm 2\%$ within 2 seconds)










Back Upper terminal

System Configuration Diagram

PRODUCT CATALOG



Product Specifications

O AMP Specification

Contents	Specification
Power	DC+24V(±10%)
Temperature	0 ~ 50°C
Consumption current	Approx. 25.2W(6 Channel)
Waterproof design	IP20
Communication Address Settings	Set up to 24 units
ommunication standard	RS-485(MODBUS)
Product size(mm)	50(W) X 126(L) X 79.5(H)
Weight	3.6kg(Based on 24 channels)
Certified	EN 61326, 55011, 61000

O Detector Specification

Contents	Specification		
Measurement target	The whole liquid		
Electric power area	Stepping Motor		
Fluid temperature (°C)	10 ~ 90°C		
Fluid pressure (Mpa)	$0 \sim 0.35 \text{Mpa} (Internal pressure 0.5 \text{Mpa})$		
Range of sound waves	1000 ~ 2200m/Sec		
Waterproof design	IP 65		
Body & Tube Material	PFA		
Standard tube area	1/4 inch, 3/8 inch, 1/2 inch, 3/4 inch		
Standard Cable Length	(Relay cable) : 2M, 3M, 5M		

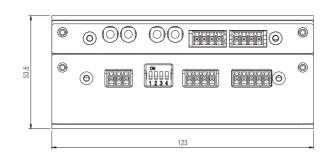
O Flow Range and Accuracy

Combonto	MERIT-300F			
Contents	100ml/min	500mL/min	2500mL/min	
Flow control accuracy (flow stability)	- 10 ~ 800ml/min : ±10ml/min - 800 ~ 2500ml/min : Full Scale ±1%			
Response Speed	- Target Flow Rate ±10%, Within 2 seconds			

AMP Liquid Flow Controller (MERIT300 Series)



AMP Dimension drawing



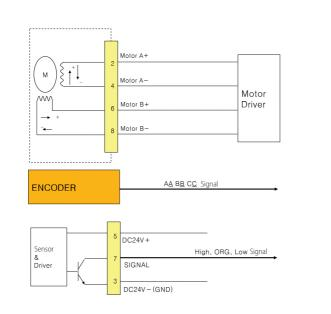
- The front of the AMP is equipped with an LCD and an input key, allowing simple operation and flow monitoring without a additional PC. Multichannel footprint is compact structure compared to the total number of channels.
- For AMP installation, use the M4TAP on the side A. (Please select the bolt length within 8mm for the AMP tightening.) If the bolt is more than 8mm long, it may interfere with the internal PCB.)
- It is recommended to open the upper side radiator during installation.
- Slide pack structure for the installation is recommended. The contact connector for the fluid reservoir is located on the back, which can cause inconvenience when maintaining the fixture.

High Performance Electric Needle Valve

O Precision flow control by the encoder Liquid Flow Controller (MERIT300 Series)



Dimension drawing



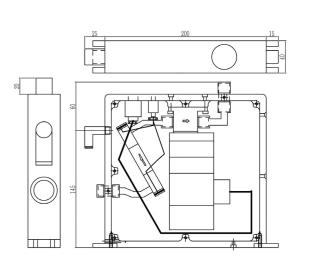
Flow part specification

PRODUCT CATALOG

OLR Serise Circular type Liquid Flow Controller (MERIT300 Series)

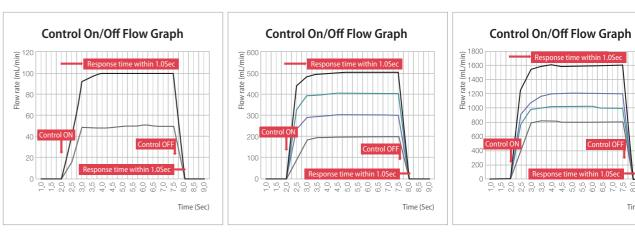


LR Series Dimension drawing



• Suitable for systems that require re-storage in the mixing tank by flowing through the bypass line to prevent high temperature, IPA, O-strips, etc., which change components when stagnant.

O Flow Control Response Liquid Flow Controller (MERIT300 Series)



- A graph showing the flow control response characteristics at discharge on/off.
- The sampling time is 0.25 sec

MERIT 400 PRODUCT CATALOG ULTRASONIC FLOW METER SNC PRODUCTS

MERIT 400

PINCH VALVE TYPE LFC



Feature

- High-quality, high-precision semiconductors and industrial contactless Ultrasonic Flow Meter applications
- Built-in pinch valve optimized for slurry control
- Measurement and control of various solutions (DIW, tungsten, ceria, silica, hydrogen peroxide, hydrofluoric acid, ammonia water, etc.)
- RFI/EMI shielding of external power supply noise and input/output due to power separation
- Built-in alarm output (measurement & control alarm)
- High speed control responsiveness: Target Flow Rate $\pm 2\%$ within 1.5 seconds (with encoder)
- Compatibility design with advanced CMP equipment LFC products enables one-on-one replacement (AMAT, EVARA)

Function

- Target volume fast precision instantaneous flow control
- Total flow value integration
- · Flow rate pulsation filtering
- Using Encoder to monitor the aperture ratio (up and down alarms, etc.) and precisely control it
- Error prevention and precision flow measurement with ultrasonic wave scope function
- Maintenance tool for PC communication for Setup and A/S
- Communication RS-485 (Modbus) provides simultaneous (six) LFC control
- ANALOG Input / Output Control Available (current or voltage)



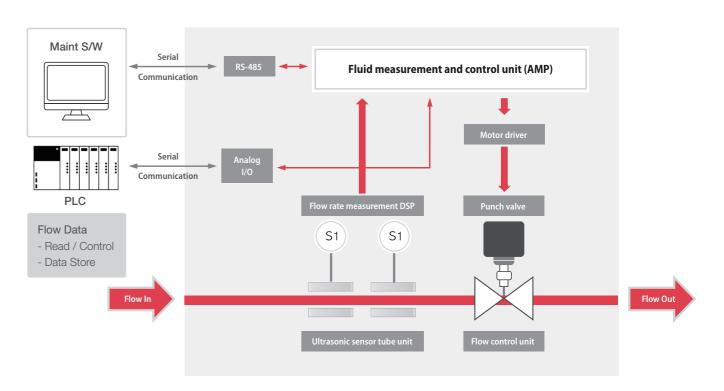






Right side

System Configuration Diagram



Product Specifications

O LFC Specifications (Integrated)

Contents	Specification
Power	DC+24V(±10%)
Power consumption	4.8W (Based on consumption current of 200mA)
Communication standard	RS-485(MODBUS), Analog I/O
Product size(mm)	70(W) X 230(D) X 114(H)
Weight	1310g

Contents	Specification
Fluid temperature (°C)	10 ~ 90°C
Fluid pressure (Mpa)	0 ~ 0.35Mpa(Internal pressure 0.5Mpa)
Internal waterproofing	IP65
Tube Material	PFA, Gore-tex(Pinch valve)
Appearance material	FM PVC(White)

O Flow Range and Accuracy

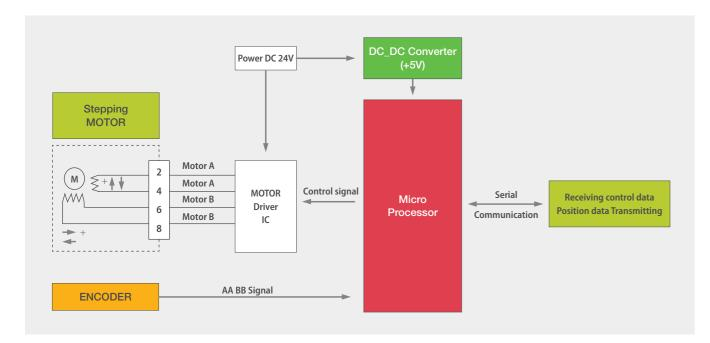
Contents	250 ml/min	500 ml/min		
Fluid	Mixed abrasive solution such as DIW, Silica, Ceria, W (Tungsten)			
Flow range	25 ~ 250 mL	50 ~ 500 mL		
Minimum Unit	0.1 mL/min			
Accuracy	300 mL Less than:±3ml / 300 mL More than: ±1%			
Response Speed	Within 1.5 Sec (Target Flow Rate ±2% within 2 seconds)			

OI/O Cable Specification

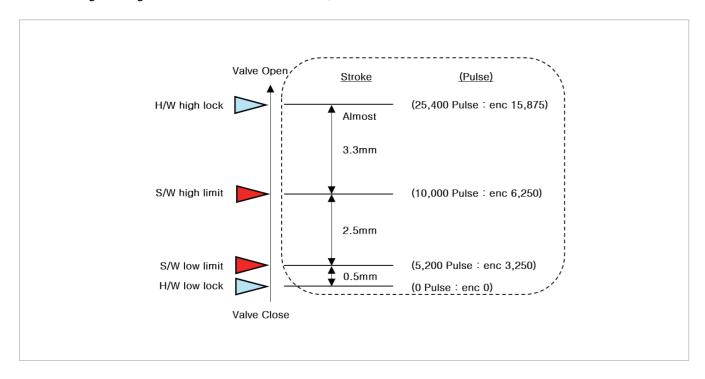
Sortation	Length(m)	Wire Spec.	Note
I/O Cable	5.0m	PVC AWG #26	

High Performance Electric Pinch Valve

O Precision flow control by the encoder Liquid Flow Controller (MERIT400 Series)

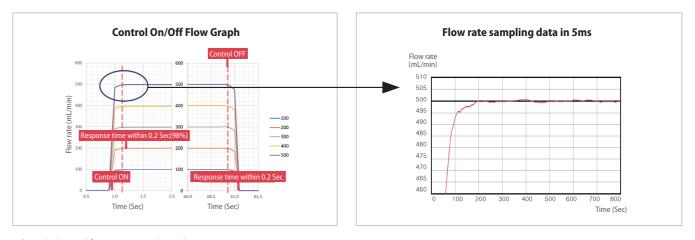


OPreventing breakage with S/W Limit and H/W Lock Liquid Flow Controller (MERIT400 Series)



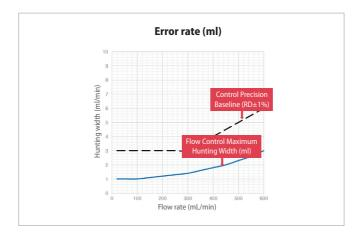
PRODUCT CATALOG ULTRASONIC FLOW METER 2

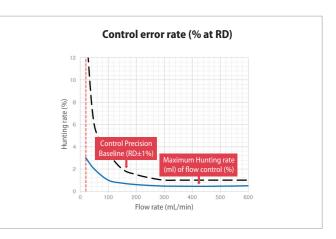
O Characteristics of Flow Control Response at on/off discharging Liquid Flow Controller (MERIT400 Series)



• Data discharged for 1 minute and sampling time 0.1 sec

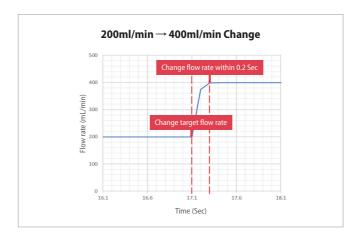
O Flow Control Stability Graph Liquid Flow Controller (MERIT400 Series)

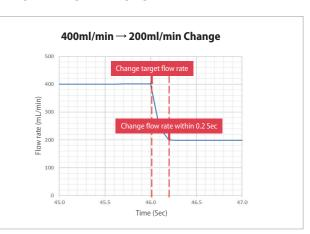




• Based on the supply pressure of 0.2 MPa

O Graph of control response characteristics when target flow rate changes during discharging Liquid Flow Controller (MERIT400 Series)



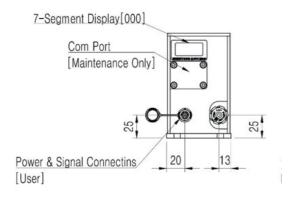


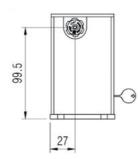
- Change target flow rate 200 ▶ 400 ▶ 200 (ml/min) during discharging
- Sampling time 0.1 sec

Back

• Exterior and exterior dimensions Liquid Flow Controller (MERIT400 Series)

Front

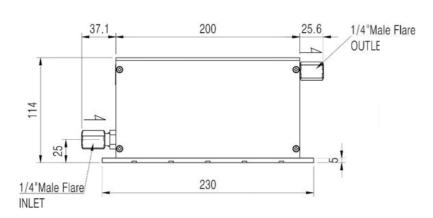




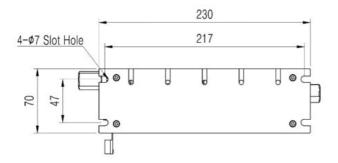
Тор



Front



Bottom



MERIT 010

Semiconductor equipment chemical liquid measuring jig

High Performance Signal Processing Solution

MERIT010 is a product with a wireless (Bluetooth) interface function to secure stability from dangerous chemicals, and the actual measurement jig

Designed for precise and accurate measurements by receiving the chemical in the tray



Feature

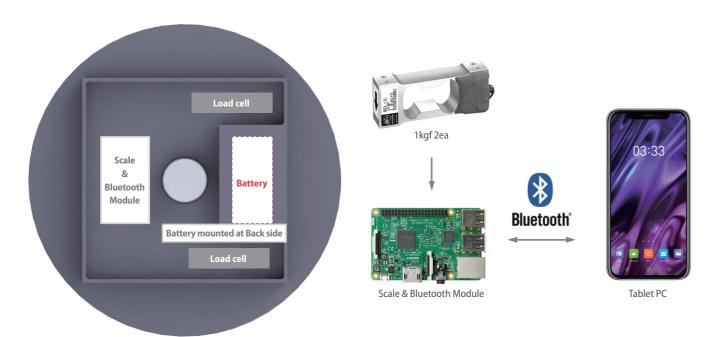
- High-quality, high-precision semiconductor and industrial non-contact chemical solution actual measurement Jig
- Measurement method using weight (load cell: 2EA)
- Precision 1/1000 or higher with 24Bit AD Converter
- Data communication using Bluetooth (provides wireless solution)
- Providing tablets and apps for sending and receiving weight data
- Providing battery and charger
- Calibration of various liquid (chemical) flow measurements
- Protected from the external power NOISE and RFI/EMI shielding by the power separation
- Automatic chemical discharge function by spinner rotation
- Hazardous chemical measurement calibration eliminates risk to workers due to lack of direct contact

No	Contents	Count	Note		
1	Chemical liquid measuring jig	1	Complete product		
2	Lenovo Tab E8	1	Tablet for Bluetooth Communication		
3	K-9V	1	9V Battery Only Charge Dock		
4	Ectaco 9V 650mAh	2	Lithium polymer rechargeable battery		
5	Lenovo Chargers	1	Tablet-only		
6	KP-5020MU	1	Micro 5-pin charger for battery charging		
7	Case	1	Chemical liquid measuring jig exclusive bag		



26 SNC PRODUCTS MERIT 010 PRODUCT CATALOG ULTRASONIC FLOW METER

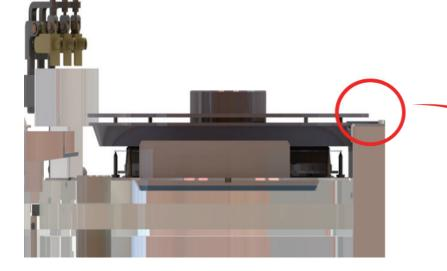
System Configuration Diagram




Measurement and Emission System

- Measure the weight after chemical collection inside the TRAY installed in the wafer chuck
- Once the measurement is complete, rotate the motor 200-300 RPM to drain the chemical into the gap between the covers







SPINNER MOTOR

LS MECAPION SIGNATURE

Hollow Type & Spinner

Flange Size $60 \sim 130$ Rated power $0.1 \sim 3$ Rated torque $0.32 \sim 9.55$ Rated rotational speed $2,000 \sim 5,000$

Encoder Incremental type / Serial type



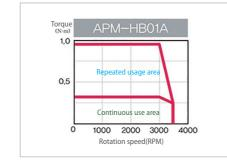
Product Specifications

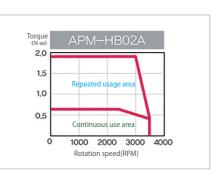
• Motor characteristics [Rating 3000r/min]

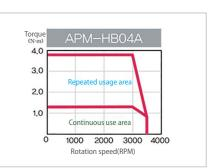
Servo motor (A	PM- = = = =)	HBO1A	HBO2A	HBO4A	HEO9A	HE15A	НЕЗОА	
Applied drive (L7 \square A \square \square)		L7 = A002 L7		L7 □ A004	L7 □ A008	L7 □ A020	L7 □ A050	
Flange Size(□)			□ 60					
Rated power	[kW]	0.1	0.2	0.4	0.9	1.5	3	
Date of towns	(N·m]	0.32	0.64	1.27	2.86	4.77	9.55	
Rated torque	[kgt·cm]	3.25	6.49	12.99	29.23	48.72	97.43	
Maximum	(N·m]	0.96	1.91	3.82	8.59	14.32	28.64	
instantaneous torque	[kgt·cm]	9.74	19.48	38.96	87.69	146.15	292.29	
Rated current	[A]	1.65	1.63	2.89	4.95	8.23	17.16	
Maximum current	[A]	4.95	4.89	8.67	14.85	24.69	51.48	
Rated rotational speed	[r/min]	3000						
Maximum rotational speed	[r/min]	3500						
M . C . C	[kg·m² x 10 ⁻⁴]	027	0.33	0.46	19.56	22.27	31.81	
Moment of inertia	[gf⋅cm x s²]	027	0.34	0.47	19.96	22.72	32.46	
Allowable load inertia		20 times the Motor Inertia			10 times the Motor Inertia			
Rated power rate	[kW/s]	3.34	11.98	34.47	4.10	10.01	22.03	
Constant of the state of the state of	Standard	Quad. Type incremental 1024[P/R]			Quad. Type Incremental 2048[P/R]			
Speed, position detector	Option	X						
	Protection system	HB Series IP55 (Exclude after shaft penetration) HE Series IP65 (Exclude after shaft penetration)					t penetration)	
	Time rating	Continuous						
Specifications	Ambient temperature	Temperature of use : $0 \sim 40 [^{\circ}]$ Preservation temperature : $-10 \sim 60 [^{\circ}]$						
and characteristics	Ambient humidity	Humidity of use: 80[%]RH. Conservation humidity: 90[%] RH Less than (The condition of being noncondensing)						
	Mood	No directions, no corrosive and flammable gases						
	Earthquake resistance	Vibration acceleration 49[m/s2](5G)						
Weight	[kg]	0.9 1.2 1.7 5.8 7.4 10.8						

Note1) Excluding shaft penetration. IP rating of the reducer portion is not guaranteed when the reducer is attached. If a bend occurs beyond the specifications specified in the cable specification, the marked IP rating may not be satisfied. Only when using a dedicated cable meet its protection rating.

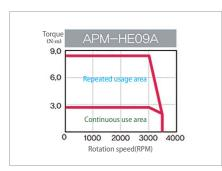
O Rotation Speed – Torque Characteristics

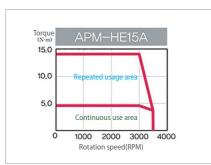


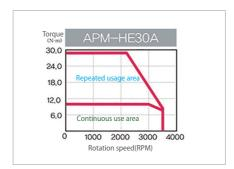




28 SNC PRODUCTS SPINNER MOTOR PRODUCT CATALOG ULTRASONIC FLOW METER 29







Servo Drive

Real-time control with EtherCAT


- Equipped with high-speed, real-time communication-fixed synchronization mechanisms
- Enhanced EtherCAT communication speed (min. 250us, DC support)
- Support for non-CoE EoE and FoE
- Improved frequency response (11 kHz)

Supports different motor and encoder drives

- DD and Linear motor drive support other than Rotary (3rd party motor support)
- Quadrature, BiSS-C, Tamagawa serial abs, EnDat 2.2 Panasonic serial abs, Sinusoidal

Improved control performance

- Increased control bandwidth
- 4-speed Notch-Filter provided
- Vibration Control via Real-Time FET
- Real-time gain adjustment
- 1 Display window
- 2 Status LED
- 3 Charge Lamp
- 4 Main power connector (L1, L2, L3)
- 5 DC reactor connection connector (PO, PI) short circuit when not in use
- **6** Regenerative Resistance Connection Connector (B+, B, BI)
 - Short circuit to B, BI terminals when using basic mounting
 - \bullet Mounting to B+, B terminal when mounting external resistance
- 7 Control Power Kenerator (C1, C2)
- 8 Servo Motor Power Connector (U, V, W)
- 9 Control Power Kenerator (C1, C2)
- **10** Switch for setting node address
- 11 SB Connector (USB)
- 12 EtherCAT Communication Port (IN)
- 13 EtherCAT Communication Port (OUT)
- 14 Safety Function Connector (STO)
- 15 Control signal connector (I/O)
- **16** Encoder Connector (ENCODER)
- 17 Ground terminal





CONTACT US

SNC is always open for our customers. We will do our best to be SNC with our customers.

Directions



20, Smart sandan 1-ro, Eumbong-myeon, Asan-si, Chungcheongnam-do, 31418 Korea **Tel.** 041.529.3800 **Fax.** 041.529.3870 www.snc21.co.kr